



Tel: +44 (0)191 490 1547 Fax: +44 (0)191 477 5371 Email: northernsales@thorneandderrick.co.uk

Email: northernsales@thorneandderrick.co
Website: www.cablejoints.co.uk
www.thorneanderrick.co.uk

## 158LR INTERFACE A ELBOW CONNECTOR

## Application

Separable elbow connector designed to connect polymeric insulated cable to equipment (transformers, switchgear, motors...).

Also connects cable to cable, using the appropriate mating part.

#### Technical characteristics

- The thick conductive EPDM jacket provides a total safe to touch screen which ensures safety for personnel.
- Each separable connector is tested for AC withstand and partial discharge prior to leaving the factory.

Up to 24 kV - 250 A

6/10 (12) kV 6.35/11 (12) kV 8.7/15 (17.5) kV 12/20 (24) kV 12.7/22 (24) kV

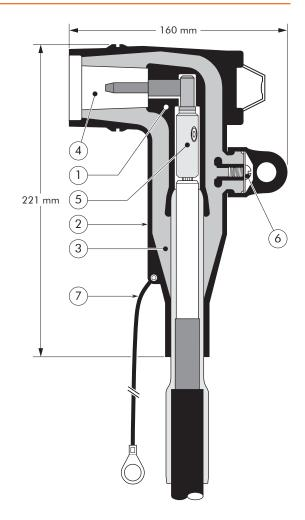
## Design

Separable connector comprising:

- 1. Conductive EPDM insert.
- 2. Conductive EPDM jacket.
- Insulating EPDM layer moulded between the insert and the jacket.
- 4. Type A 250 A interface as described by CENELEC EN 50180 and 50181.
- 5. Conductor connector.
- 6. Voltage test point.
- Earthing lead (-/G version only).

# Specifications and standards

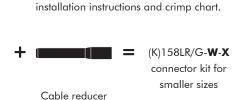
The separable connector 158LR meets the requirements of CENELEC HD 629.1.



Separable connector	Voltage Um	Current Ir	Conductor sizes (mm²)	
type	(kV)	(A)	min	max
158LR/G	12	250	16	95
158LR	12	250	70	95
K158LR/G	24	250	16	70
K158LR	24	250	25	95

#### Kit contents

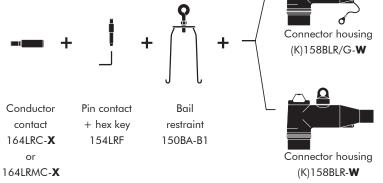
The complete (K)158LR or (K)158LR/G elbow connector kit comprises the following components:



211CA

11TL

The kit also comprises lubricant, wipers,



(K)158LR-**W-X**+11TL connector kit for larger sizes

## Ordering instructions

Select the part number which gives the best centring to the cable core insulation diameter and substitute **X** using table X, according to the conductor size and type.

Add a 'K' for use up to 24 kV.

#### **Example:**

The copper wire screened cable is 24 kV, 50 mm<sup>2</sup> stranded aluminium with a diameter over core insulation of 20.4 mm.

Order a K158LR-FG-50(K)M-12-2+11TL elbow connector kit.

## For an option with a bolted conductor contact,

specify the ordering part number below.

#### **Table W**

Ordering	Dia. over core insulation (mm)	
part number	min	max
158LR/G-11- <b>X</b>	12.6	16.1
158LR/G-13- <b>X</b>	14.6	18.7
158LR-FB- <b>X</b> +11TL	17.5	20.2
158LR-FG- <b>X</b> +11TL	18.4	21.2
158LR-GA- <b>X</b> +11TL	19.7	22.5
158LR-GAB- <b>X</b> +11TL	21.0	23.8
158LR-GH- <b>X</b> +11TL	23.6	26.4

#### **Table X**

Conductor	Alum	Copper	
sizes (mm²)	DIN hexagonal	Deep indent	DIN hexagonal
16	-	-	16(K)M-11-2
25	25(K)M-12-2	25KM-12-1	25(K)M-11-2
35	35(K)M-12-2	35KM-12-1	35(K)M-11-2
50	50(K)M-12-2	50(K)M-12-1*	50(K)M-11-2
70	70(K)M-12-2	70(K)M-12-1*	70(K)M-11-2
95	95(K)M-12-2*	95(K)M-12-1*	95(K)M-11-2

<sup>\*</sup> The 158LR-FB is not compatible with these conductor contacts.

Ordering part number	Dia. over core insulation (mm)	Conductor sizes (mm²)
158LR/G-13-25.95-14-5	14.6 - 22.7	35 - 70
158LR-GAS-50.95-14-5+11TL	19.7 - 25.4	25 - 95



For use with copper tape screened cables. Order: Kit MT.



For use with Alupe or C 33-226 cables.
Please contact our representative.



For use with other cable types.
Please contact our representative.



For adapted bail restraints: see 'Bail restraints and typical applications'.



For outdoor applications.
Order: +MWS.



Components can be ordered individually.



Tel: +44 (0)191 490 1547 Fax: +44 (0)191 477 5371

Email: northernsales@thorneandderrick.co.uk

Website: www.cablejoints.co.uk

www.thorneanderrick.co.uk